

# Crime Analysis Report August 2011

Prepared by Det. Sgt. John Dunn #64

CALEA 15.3.1

## Table of Contents

Crime Analysis Definition	3
Crime Analysis Narrative Report	4
Appendix A (Crime Graph)	6
Appendix B (Burglary Graph)	
Appendix C (Criminal Mischief Graph)	
Appendix D (Larceny Graph)	Ç

## **Crime Analysis**

A set of systematic, analytical processes directed at providing timely and pertinent information relative to crime patterns and trend correlations to assist the operational and administrative personnel in planning the deployment of resources for the prevention and suppression of criminal activities, aiding the investigative process, and increasing apprehensions and the clearance of cases. Within this context, Crime Analysis supports a number of department functions including patrol deployment, special operations, and tactical units, investigations, planning and research, crime prevention, and administrative services (budgeting and program planning). --Steven Gottlieb et al., 1994, "Crime Analysis: From First Report to Final Arrest."

TO: Office of the Chief

FROM: Det. Sgt. John Dunn

SUBJECT: Crime Analysis Report August 2011

During the month of August 2011. The Guilford Police Department had the following Part 1 and selected Part 2 Crimes reported: Reference Appendix A for further information. This information was compiled via the AS400 system utilizing a query of all Part 1 Crimes and select Part 2 crimes from the computer database. A full review of each queried case file report was completed.

The Guilford Police Department investigated 1349 cases for the month of August.

#### **Burglary Cases**

There were a total of (5) burglary cases filed, four were forced, and two were commercial in nature. One was storm related. None of the cases had a distinct pattern or modes operandi. Reference Appendix B for a graphic representation

#### Criminal Mischief Cases:

There were a total of (30) criminal mischief cases filed; (17) were private property, (9) were mailbox damage, (2) was window damage and (3) were public property. None of the cases had a distinct pattern or modes operandi. Reference Appendix C for a graphic representation.

#### **Larceny Cases:**

There were a total of (23) larceny complaints filed. A detailed examination of these cases revealed the following details: Of the twenty-three cases, (4) were solved. A total breakdown of the types of larceny cases are as follows: (10) general larceny cases, (4) thefts from vehicles, (2) theft from building, (1) shoplifting, and 91) theft of a motor vehicle. None of the cases had a distinct pattern or modes operandi Reference Appendix D for a graphic representation.

#### Robbery Cases:

None Reported

#### Arson Cases:

None Reported

#### Rape Cases:

In accordance with Connecticut General Statutes details of all sexual assault cases details remain sealed.

#### Murder Cases:

None reported

#### Information and Intelligence received on criminal activity:

CTIC provided LEO intelligence during this month.

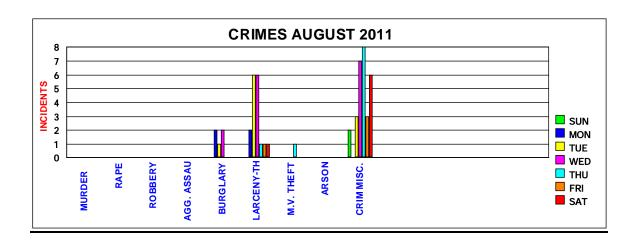
During this reporting period the town received massive property damage as well as over a week of power outage due to tropical storm Irene. It should be noted that only (1) commercial burglary occurred during the power-outage.

Intelligence meetings and legal update briefings were held at the New Haven County Investigative Briefing, as well as the Middlesex County Detective Association and the Shoreline Detectives in regard to on-going criminal activity in all our jurisdictions.

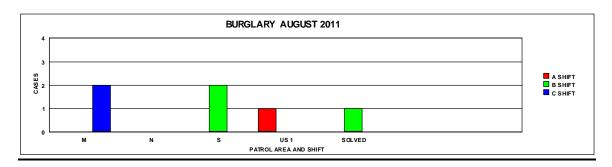
Sincerely,

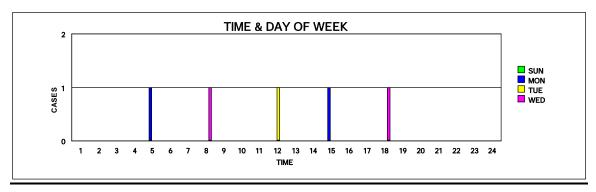
Det. Sgt. John Dunn #64 Detective Unit Supervisor CRIMES AUGUST 2011

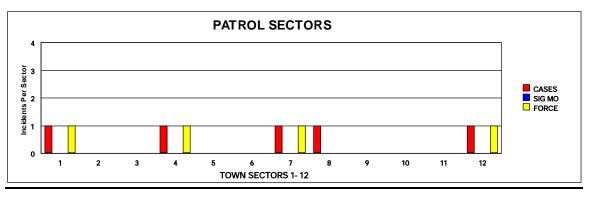
	SUN	MON	TUE	WED	THU	FRI	SAT	TOTAL
MURDER RAPE ROBBERY AGG.								
ASSAULT BURGLARY		2	1	2				5
LARCENY- THEFT		2	6	6	1	1	1	
M.V. THEFT ARSON					1			1
CRIM MISC.	2		3	7	9	3	6	30



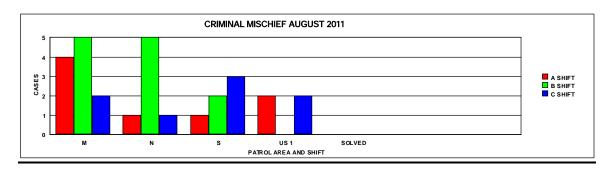
## Appendix B

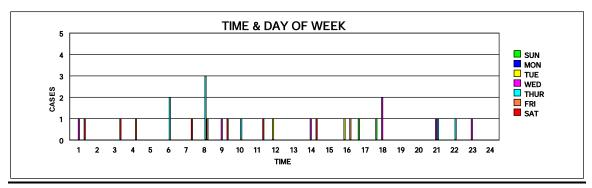


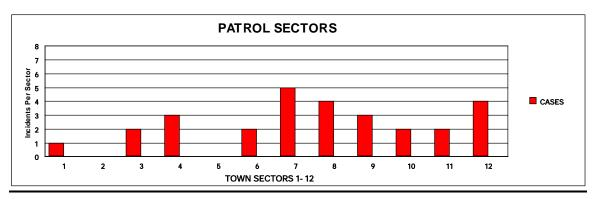




## Appendix C







## Appendix D

