

# Crime Analysis Report September 2010

Prepared by Det. Sgt. John Dunn #64

CALEA 15.3.1

## Table of Contents

Crime Analysis Definition	.3
Crime Analysis Narrative Report	4
Appendix A (Crime Graph)	6
Appendix B (Burglary Graph)	7
Appendix C (Criminal Mischief Graph)	8
Appendix D (Larceny Graph)	9

### Crime Analysis

A set of systematic, analytical processes directed at providing timely and pertinent information relative to crime patterns and trend correlations to assist the operational and administrative personnel in planning the deployment of resources for the prevention and suppression of criminal activities, aiding the investigative process, and increasing apprehensions and the clearance of cases. Within this context, Crime Analysis supports a number of department functions including patrol deployment, special operations, and tactical units, investigations, planning and research, crime prevention, and administrative services (budgeting and program planning). --Steven Gottlieb et al., 1994, "Crime Analysis: From First Report to Final Arrest." TO: Office of the Chief

FROM: Det. Sgt. John Dunn

SUBJECT: Crime Analysis Report September 2010

During the month of September 2010. The Guilford Police Department had the following Part 1 and selected **Part 2** Crimes reported: Reference Appendix A for further information. This information was compiled via the AS400 system utilizing a query of all Part 1 Crimes and select Part 2 crimes from the computer database. A full review of each queried case file report was completed.

A user friendly interactive website is available through <u>www.crimereports.com</u> In addition to the information and graphs listed below. The crime reports link also catalogs and provides crime graphs and trends which allow officers and supervisors to better direct their patrols in preventing crime in the town. The crime reports site links all calls for service in the town.

The Guilford Police Department investigated 1028 cases for the month of September.

#### **Burglary** Cases

There were a total of (6) burglary cases filed, one was forced, two were commercial, and four were residential. None were solved. Four cases are under active investigation. None of the cases had a distinct pattern or modes operandi. Reference Appendix B for a graphic representation

#### Criminal Mischief Cases:

There were a total of (16) criminal mischief cases filed; (5) were mailbox damage, (7) were private property, and four were public property. One case was solved via arrest. No suspect information was developed. (6) Cases had a distinct pattern or modes operandi. This being the area, and type of damage, as well as time of incident. All (6) cases with similarities were mailbox damage. Reference Appendix C for a graphic representation

#### Larceny Cases:

There were a total of (31) larceny complaints filed. A detailed examination of these cases revealed the following details: Of the thirty-one cases, (11) were solved. A total breakdown of the types of larceny cases are as follows: (6) theft from building, (3) theft from a motor vehicle, (18) general larceny cases, (2) cases involving stolen bicycle, (1) stolen vehicle, and (1) shoplifting. Seven of the closed cases were solved via arrest of have warrant applications pending. The remaining four solved cases were solved with no arrest. None of the cases were similar in nature. Reference Appendix D for a graphic representation

#### **Robbery Cases:**

None Reported <u>Arson Cases</u>: None Reported

#### Rape Cases:

In accordance with Connecticut General Statutes details of all sexual assault cases details remain sealed.

#### Murder Cases:

None reported

#### Information and Intelligence received on criminal activity:

CTIC provided LEO intelligence during this month.

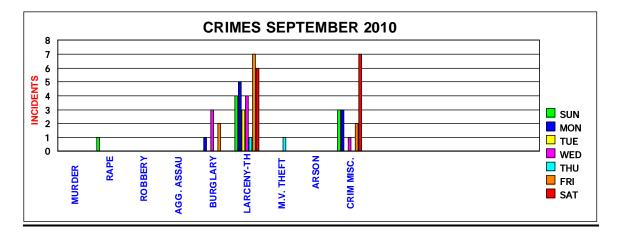
Intelligence meetings were held with the Middlesex County Detective Association and the Shoreline Detectives in regard to on-going criminal activity in all our jurisdictions.

Sincerely,


Det. Sgt. John Dunn #64 Detective Unit Supervisor

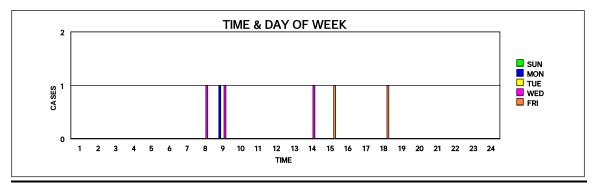
#### Appendix A

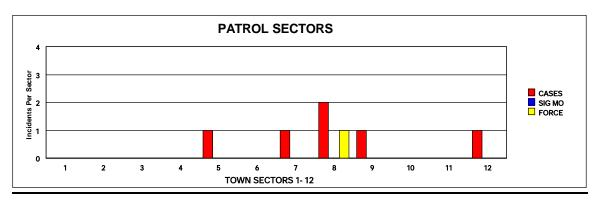
CRIMES SEPTEMBER :	2010								
		SUN	MON	TUE	WED	THU	FRI	SAT	TOTAL
MURDER									
RAPE		1							1
ROBBERY									
AGG. ASSAU	LT								
BURGLARY			1		3		2		6
LARCENY- THEFT		4	5	3	4	1	7	6	30
M.V. THEFT						1			1
ARSON									
CRIM MISC.		3	3		1		2	7	16



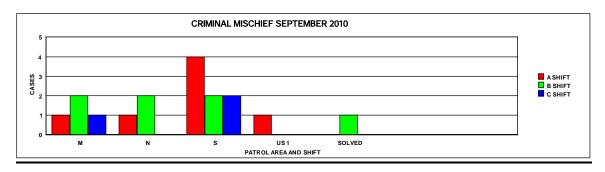
#### Appendix B

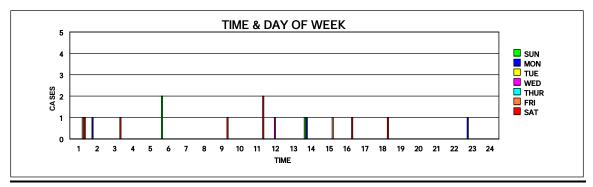


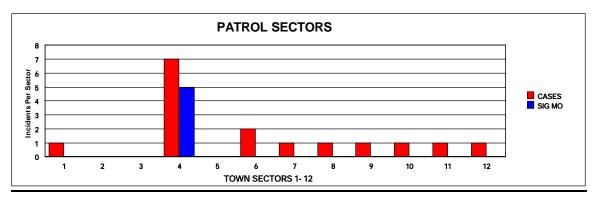




#### Appendix C







#### Appendix D

