

# Crime Analysis Report December 2008

Prepared by Det. Sgt. John Dunn #64

CALEA 15.3.1

# Table of Contents

Crime Analysis Definition	3
Crime Analysis Narrative Report	4
Appendix A (Crime Graph)	6
Appendix B (Burglary Graph)	7 & 8
Appendix C (Criminal Mischief Graph)	9 & 10
Appendix D (Larceny Graph)	11 & 12

## **Crime Analysis**

A set of systematic, analytical processes directed at providing timely and pertinent information relative to crime patterns and trend correlations to assist the operational and administrative personnel in planning the deployment of resources for the prevention and suppression of criminal activities, aiding the investigative process, and increasing apprehensions and the clearance of cases. Within this context, Crime Analysis supports a number of department functions including patrol deployment, special operations, and tactical units, investigations, planning and research, crime prevention, and administrative services (budgeting and program planning). --Steven Gottlieb et al., 1994, "Crime Analysis: From First Report To Final Arrest."

TO: Office of the Chief

FROM: Det. Sgt. John Dunn

SUBJECT: Crime Analysis Report December 2008

During the month of December 2008. The Guilford Police Department had the following **Part 1** and selected **Part 2** Crimes reported: Reference Appendix A for further information.

#### **Burglary Cases**

There were a total of four (4) burglaries reported during this period. All were to residential properties. One of which was an attempted burglary. Two were forced. One of which resulted in an arrest. One burglary did show a distinct pattern as well as a modes operandi. *Reference Appendix B for a graph representation*.

#### Criminal Mischief Cases:

Thirteen (13) criminal mischief cases were filed; two were public property, four were mailbox damage, six were private property, and one was to a windows. Two of these cases were solved.. No arrests were made as the suspects were determined to be juveniles, and no permanent damage occurred.. No distinct patterns or modes operandi were noted in these cases. *Reference Appendix D for a graph representation*.

#### Larceny Cases:

Twenty-four (24) larceny complaints were filed. A detailed examination of these cases revealed the following details: Of the twenty-four cases, a total of six (6) cases were solved. All resulting in arrest. Four of the thefts were attributed to one suspect and involved the larceny of computers from several schools in town. A total breakdown of the types of larceny cases are as follows: (1) shoplifting cases. (6) thefts from buildings, (4) thefts from autos, (1) attempted theft of auto, and (12) general larceny cases. As noted above (4) cases did show a distinct pattern and modes operandi. *Reference Appendix C for a graph representation*.

### Robbery Cases:

None reported

## Murder Cases:

None reported

### Rape Cases:

In accordance with Connecticut General Statutes details of all sexual assault cases details remain sealed.

## Arson Cases:

None reported

## <u>Information and Intelligence received on criminal activity:</u>

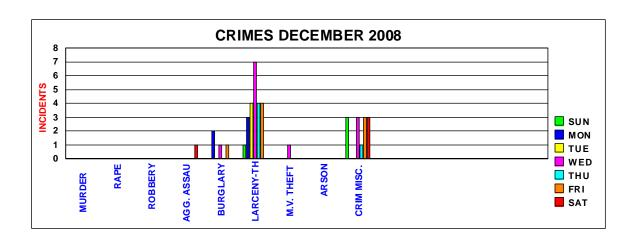
CTIC provided LEO intelligence during this month.

Sincerely,

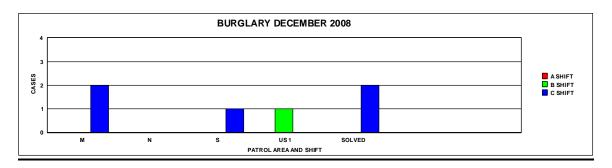
Det. Sgt. John Dunn #64 Detective Unit Supervisor

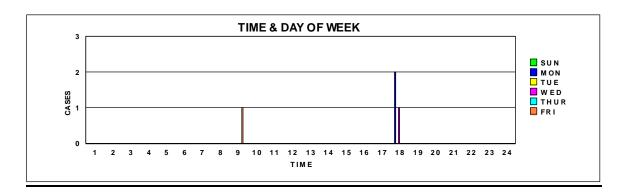
## Appendix A

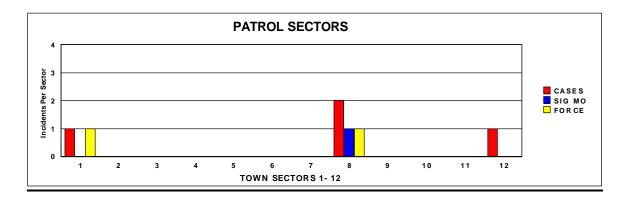
CRIMES DECEMBER 2008									
		SUN	MON	TUE	WED	THU	FRI	SAT	TOTAL
MURDER		0	0	0	0	0	0	0	0
RAPE		0	0	0	0	0	0	0	0
ROBBERY		0	0	0	0	0	0	0	0
AGG. ASSAU	LT	0	0	0	0	0	0	1	1
BURGLARY		0	2	0	1	0	1	0	4
LARCENY- THEFT		1	3	4	7	4	4	0	23
M.V. THEFT		0	0	0	1	0	0	0	1
ARSON		0	0	0	0	0	0	0	0
CRIM MISC.		3	0	0	3	1	3	3	13

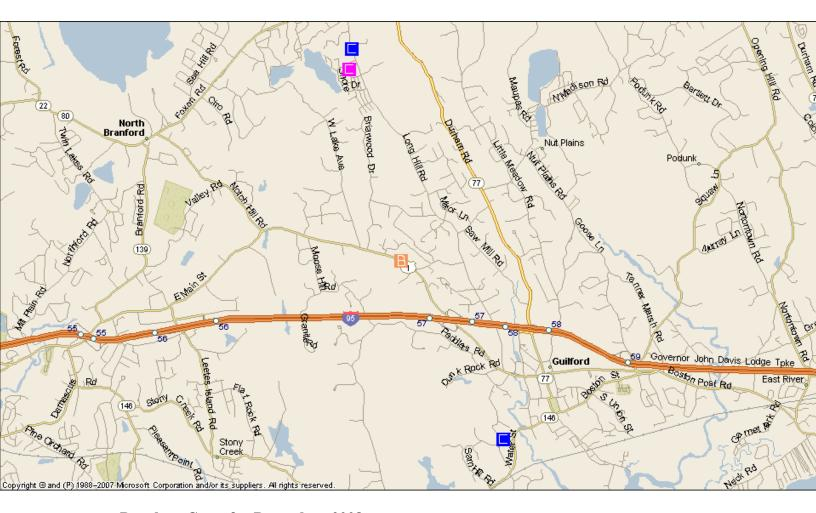


## Appendix B



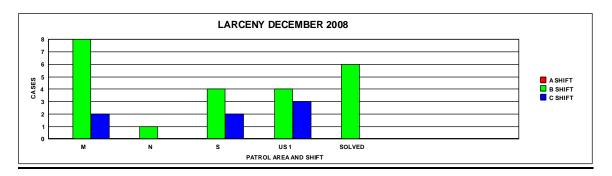


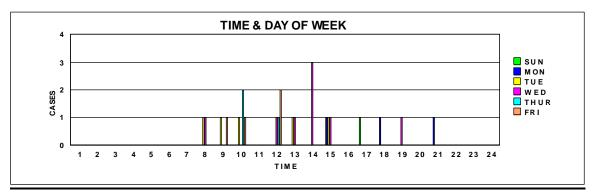


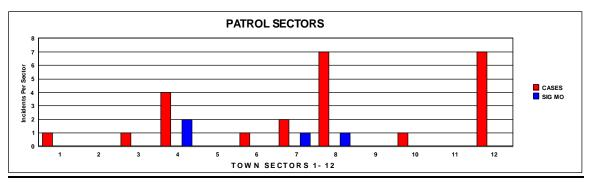


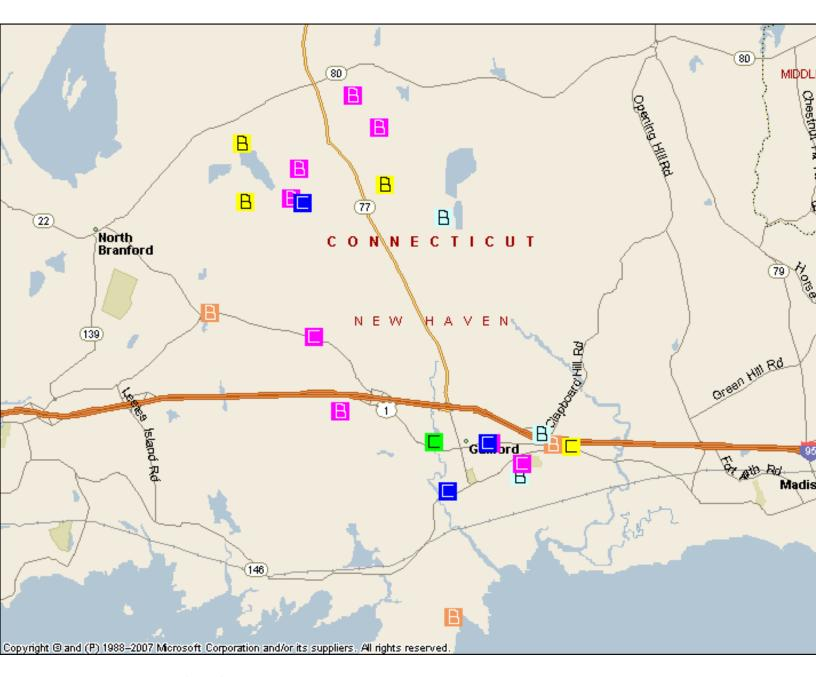
**Burglary Cases for December 2008** 

## Appendix C



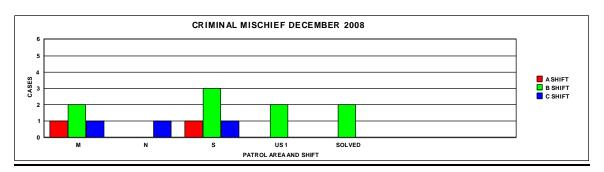


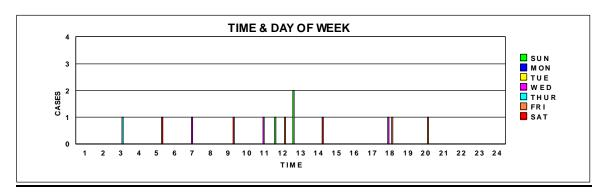


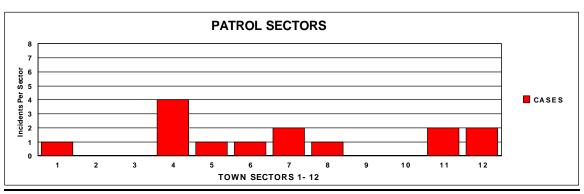


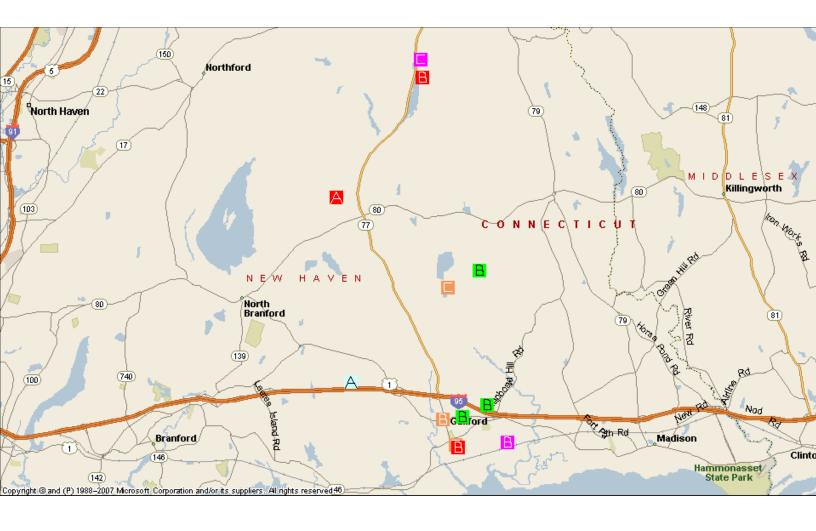
**Larceny Case for December 2008** 

## **Appendix D**









**Criminal Mischief Cases for December 2008**